Garden Pests and Integrated Pest Management

Laurin Pause Master Gardener University of Arizona Cooperative Extension Yavapai County



The University of Arizona Master Gardener Association Yavapai County Cooperative Extension

Prescott Office:	840 Rodeo Drive, Bldg C
	Prescott, AZ 86305
	928-445-6590 x222
	prescottmg@gmail.com

Verde Valley: 2830 N Commonwealth Drive, Ste 103 Camp Verde, AZ 86322 928-554-8999 verdevalleymg@gmail.com

Master Gardener Web:extension.arizona.edu/yavapaiSpeakers' Bureau Email:ycmgspeakersbureau@gmail.comFacebook:yavapaicountymastergardeners

Topics to be Covered

- Principles of Integrated Pest Management
- Prevention Techniques
- Pest Control Methods
 - Physical, Biological, Chemical, Organic
- Identifying Common Insect Pests
- Small Animals and Wildlife





Integrated Pest Management (IPM)

Integrated pest management (IPM) is an ecosystem-based *strategy that focuses on long-term prevention* of pests or their damage through a combination of techniques such as biological control, habitat manipulation, modification of cultural practices, and use of resistant varieties.

Pesticides are used only after monitoring indicates they are needed according to established guidelines, and treatments are made with the goal of removing only the target organism. Pest control materials should be selected and applied in a manner that minimizes risks to human health, beneficial and non-target organisms, and the environment.





Principles of IPM

"An ounce of prevention is worth a pound of cure"

- 1. Identify Pest Species
- 2. Determine Damage Threshold
- 3. Employ Prevention Measures
- 4. Employ Control Options
- 5. Monitor for Effectiveness





Why Use Pesticides

- When non-chemical management methods fail to control a significant pest
- When situations warrant pesticide use, control methods also should include non-chemical strategies
- Pest eradication is impossible, but pest management is feasible





What are Pesticides

- Pesticides kill substances of any pest including arthropods, vertebrates, and plants ("cide" means kill)
- Some pesticide examples include:
 - Cockroach sprays and baits
 - Insect repellents for personal use
 - Rat and other rodent poisons
 - Flea and tick sprays, powders, and pet collars
 - > Household disinfectants and sanitizers
 - Products that kill mold and mildew
 - > Lawn and garden products, such as weed killers



Pesticides: Home vs Professional

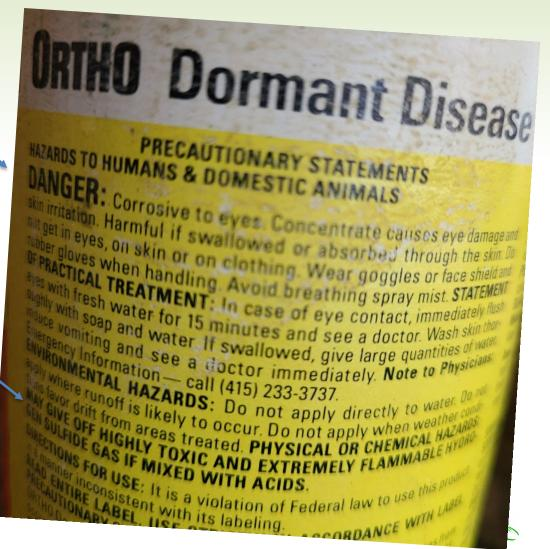
- General Use Pesticides
 - These pesticides are not likely to harm the environment when used according to label directions. Anyone can use a general use pesticide.
- Restricted Use Pesticides
 - Classified by the EPA because they can cause harm to human health or the environment even when applied according to the label
 - Training and testing are required to purchase and apply restricted use pesticides (i.e. Certified Applicators).





Pesticide Labeling Signal Word Examples

Danger – Nicotine Sulfate, Temik, Aldrin, Carbon Polysulfide





Pesticide Labeling Signal Word Examples

- Warning DDT, rotenone, pyrethrum, Lorsban, Dursban
- Caution Neem
 Oil, Insecticidal
 Soaps, Malathion,
 Diazinon, Sevin
 Dust







Application Equipment

- Proportioner (hose-end sprayer)
 - Not recommended for most situations
- Compressed Air Sprayer
 - Best choice for small jobs
- Hand Duster
 - Old fashioned, not accurate but work for some materials





Personal Protective Equipment

- Long sleeve shirt and long pants (always)
- Impervious boots (always)
- Hat and Gloves (recommended)
- Eye/face protection (as per label)
- Respirator (as per label)
- Disposable protective clothing such as Tyvek (as per label)





Cleaning Clothes

- Change clothing every day and change immediately if they become contaminated
- Store removed clothing in a plastic bag until it can be washed
- Wash clothes with maximum amount of detergent
- Presoak these clothes and wash separately from other clothes
- After washing clothes, run washer empty to clean
- Hang clothes outside to dry do not put in dryer!





Prevention Techniques

- Grow healthy plants
- Practice good sanitation



- Grow disease-resistant varieties
- Practice crop rotation & companion planting
- Encourage beneficial insects
 not all bugs are bad
- Check plants regularly for insect damage
- Rule out other causes for garden problems such as overwatering





Pest Control Methods

- Physical Controls
 - > Handpicking, strong stream of water, clippers, netting, floating row covers, plant collars, shiny objects, chicken wire cages










Other Control Methods

- Biological Controls
 - > Beneficial Insects Lady Beetle, Lace Wing, Hover Fly, Ground Beetle
 - > B.t. (Bacillus thuringiensis),
 - Companion planting
 - Crop rotation
- Chemical Controls

Pesticides – last resort!







Organic Methods

Least toxic: Neem Oil Insecticidal soap >Iron phosphate granules







Insecticides

Insecticides specifically kill substances of insects.

- Stomach poisons
- Contact insecticides
- Systemic insecticides
- Growth regulators
- Dessicants









Fungicides

- Fungi are often difficult to control
- Cultural practices are usually key – sanitation, irrigation, etc.
- Fungicides are often only effective prior to infection – creating a barrier to infection







Major Points

- Not all organisms that damage plants need be controlled
- Identify thresholds to determine when to begin pesticide application
- Identification of the pest organism is crucial to effective control
- When applying a pesticide, <u>always</u> read the label before buying, before mixing, before application, after application (for cleanup)
- Buy pesticides in appropriate-sized containers to avoid having to store them for long periods
- Most pesticides are hazardous waste and need to be disposed of accordingly





Common Yard Pests

Aphids

• Cabbage and turnip aphids are green; give birth to live aphids; love tender leaves; population declines with heat (predators more numerous)

 Symptoms: Sticky substance (honeydew); ants; black sooty mold

• Controls: Lacewing; Lady beetle; syrphid fly; high pressure hose; insecticidal soap; home remedy

Cabbage, collard, kale, turnip, mustard, broccoli, cauliflower, Brussel sprout, radish, rose buds








Blister Beetle

Bean, beet, carrot, cabbage, Chinese cabbage, corn, eggplant, melon, mustard, pea, pepper, potato, radish, spinach, squash, sweet potato, tomato, turnip





- Natural Enemies
 None (but they eat grasshopper eggs)
- Cultural Control Physical barriers
- Chemical Control
 Carbaryl, malathion, stomach poisons



Flea Beetle

Eggplant, tomato, potato

Natural Enemies

- Parasitic wasps
 Cultural Control
 - Control weeds
- Row covers on vegetables
 Chemical Control
 - Carbaryl
 - Malathion
 - Acephate





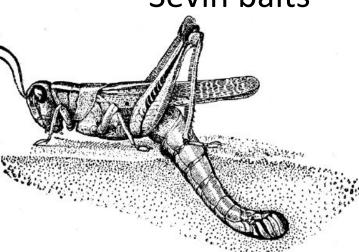


Grasshopper



Natural Enemies

- Poultry
 Cultural Control
 - Maintain green border
- Physical barriers floating cover
 Chemical Control
 - Garlic sprays are Sevin baits





Beet Leaf Hoppers

Tomato, beet, pepper, squash, bean, squash, melon, cucumber, spinach, potato

 Cultural Control – Plant after end of June; manage weeds; protect young plants with row cover; remove infected plants





- Suck undersides of leaves which become mottled looking; transmits curly top virus
- Symptoms of curly top virus: Leaves puckered & stunted; tomato leaves curl & roll upward and main petiole curves downward; leaves become leathery & turn yellowish





Slugs



- Attracted to moist soil, only feed at temperatures over 50° F
- Natural Enemies -Birds
- Cultural Control Hand pick, trap boards, beer traps, plant marigolds
- Chemical Control Iron phosphate granuals (does not kill eggs so will need to repeat





Spider Mite Melon, raspberry, eggplant, bean





- Natural Enemies -Predatory thrips & mites, minute pirate bugs, lacewings, bigeyed bugs, lady beetles
- Cultural Control Avoid dust build up with high pressure hose
- Chemical Control Soaps/oils, miticides in extreme cases
- Symptoms: Webbing; white or yellow speckles on leaves; leaf drop if high populations





Thrips *Bean, garlic, onion, pepper, pumpkin, squash, cucumber,*



 Symptoms: Edges of leaves curled; discolored or distorted plant tissue; black specks of excrement around stippled leaf surfaces



- Natural Enemies Minute Pirate Bug, Lady Beetle, predaceous mites
- Cultural Control Remove old flowers, control weeds, high pressure hose, row covers, reflective mulch, be patient
- Chemical Control Neem, systemics (Orthene, Merit) on non-edible crops





Tomato Hornworm

Tomato, eggplant, pepper, potato

 Sphinx moth deposits eggs on upper and lower leaf surface in spring; look for dark green or black excrement from larva (tomato hornworm)





- Symptoms: Chewed leaves and stems; excrement
- Controls: Hand pick; lady beetles & lacewings eat eggs; Bt; carbaryl; tilling soil after harvest causes up to 90% mortality



Whiteflies

Tomatoes, eggplant, cabbage family, peppers, sweet potatoes, citrus trees, roses and ornamental flowers with smooth leaves (prefer new growth)



- Natural Enemies -Lacewing, Lady Beetle
- Cultural Control high pressure hose, companion plant onions, leeks & garlic
- Chemical Control insecticidal soap (Orthene, Merit) on non-edible crops





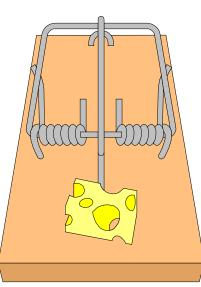
Small Animals & Wildlife

Use Integrated Pest Management (IPM)

 Correctly identify the pest
 Employ prevention options
 Select a population control strategy
 Monitor for reinfestation







Small Animals & Wildlife

- In Arizona, most wildlife species are protected
- Some are not, these include:
 - Wood rats (Pack rats)
 - Norway rats
 - House mice
 - Ground squirrels
 - Pocket gophers
 - Rock doves (Pigeons)
 - Starlings
 - English sparrows (House sparrows)





Prevention Measures

- Habitat modification
 - Remove food,shelter & access
- Exclusion
- Frightening
 - Sight or sound
- Repellents

- Odor, taste or touch

Prevention is Long Term Control is Short Term

Prevention Measures



- Odor
- Taste
- Touch



All repellants work some of the time No repellants work all of the time





Rock Squirrels

- Fumigants
- Trapping
- Toxicants
- Eliminate brush and rock piles, other habitat features
- Flood irrigation





Woodrat

- Exclusion from structures
- Trapping
- Anticoagulants
- Destruction of Dens





Rabbit

- Exclusion (chicken wire, 2 ft above and 1 ft below)
- Resistant Plants
- Trapping
- Biocontrol
- Habitat



Javelina

- Sturdy metal Fencing min 3ft high
- Remove Attractant
- Electric Fence



Questions?

For more information about our programs, visit our website at extension.arizona.edu/yavapai

The University of Arizona is an equal opportunity provider.

Learn more at: https://extension.arizona.edu/legal-disclaimer

