2022 Statewide Needs Assessment Survey

Envisioning the Future: Graham County

Arizona Cooperative Extension conducted a statewide needs assessment survey in Fall 2022 to better understand community needs and priorities. Cooperative Extension users, topical experts, and members of the general public from each county were invited to participate via online or paper survey. Participants were shown 99 items across topics relevant to Cooperative Extension and asked to rank how important it is to prioritize each item in their community on a 5-point scale.

Graham County had 93 survey responses.



Health and community wellbeing

Education and youth development

Agriculture

Natural resources and the environment

Community and economic development

Top Priorities Identified by Graham County Respondents

Percent of respondents who selected "extremely" or "very" important

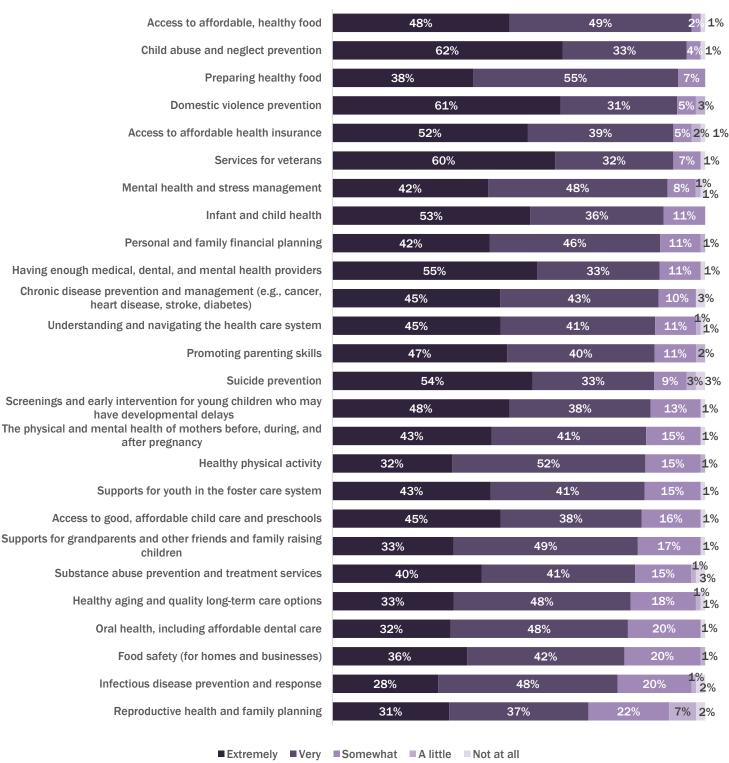
Access to affordable, healthy food, 96%
Recruitment and retention of qualified teachers, 96%
Child abuse and neglect prevention, 95%
Water quality, 95%
Quality K-12 education, 94%
Early childhood reading and language skills, 94%
Having enough, quality water for irrigation and livestock, 94%
Water conservation, 93%
Preparing healthy food, 93%
Domestic violence prevention, 93%
Planning for and reducing drought effects, 93%
Access to affordable health insurance, 91%
Services for veterans, 91%
Water-efficient farming and ranching, 91%
Food safety in agricultural production, 91%
Helping all young people graduate high school or get a GED, 90%
Water policy and water rights, 90%
Small and local business support, 90%
Mental health and stress management, 90%
Infant and child health, 89%



HEALTH AND COMMUNITY WELLBEING

Priorities ranked by "extremely" + "very important"

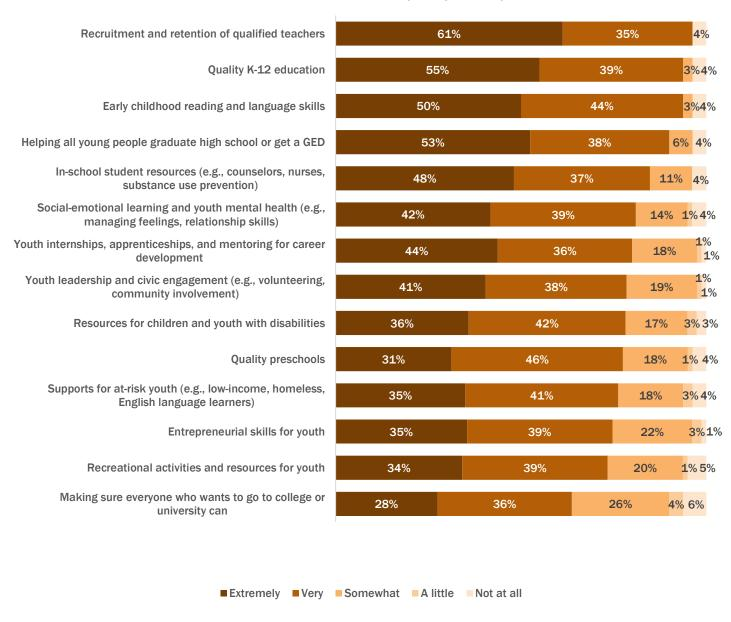
Between 79 and 83 participants responded to each item in this section.



EDUCATION AND YOUTH DEVELOPMENT

Priorities ranked by "extremely" + "very important"

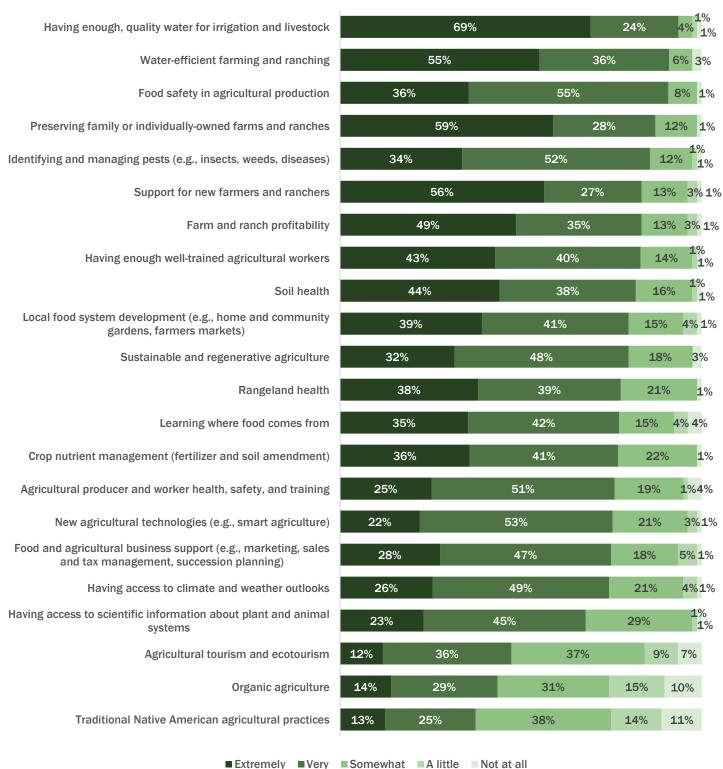
Between 78 and 80 participants responded to each item in this section.



AGRICULTURE

Priorities ranked by "extremely" + "very important"

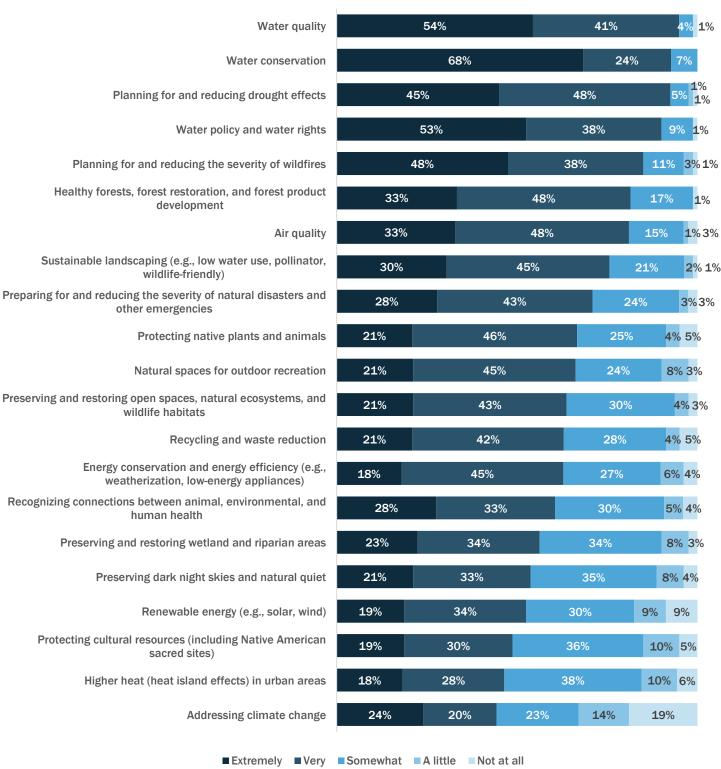
Between 72 and 79 participants responded to each item in this section.



NATURAL RESOURCES

Priorities ranked by "extremely" + "very important"

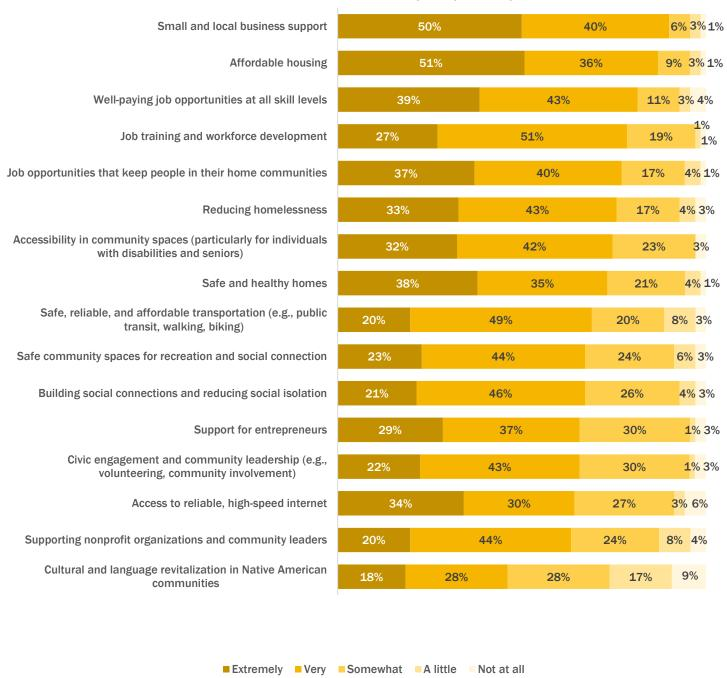
Between 71 and 82 participants responded to each item in this section.



COMMUNITY AND ECONOMIC DEVELOPMENT

Priorities ranked by "extremely" + "very important"

Between 65 and 71 participants responded to each item in this section.



WHO PARTICIPATED IN THE SURVEY?

94% of survey participants identified as rural residents.

(n=93)

100% of respondents took the survey in **English**.

(n = 93)

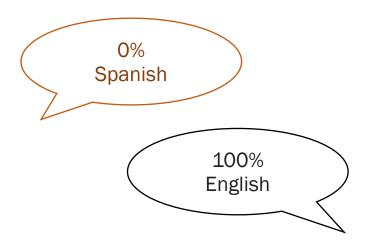


94% Rural

6% Urban



Note: Rural includes respondents who reported living on tribal lands.

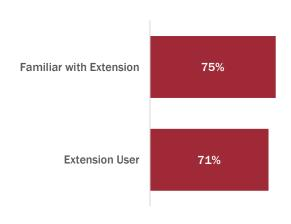


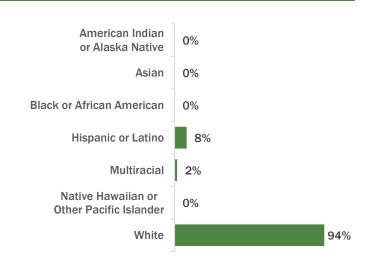
75% of survey participants were **familiar** with Cooperative Extension, and 71% had attended an event or program.

(n = 93)

94% of survey respondents identified as **White.**

(n = 66)





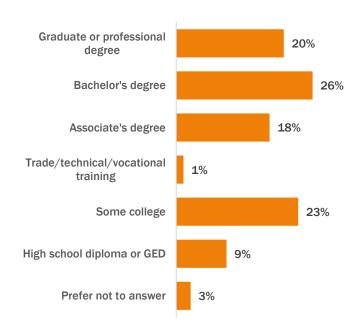
Note: Race/ethnicity categories are inclusive, meaning that respondents are included in each category they selected.

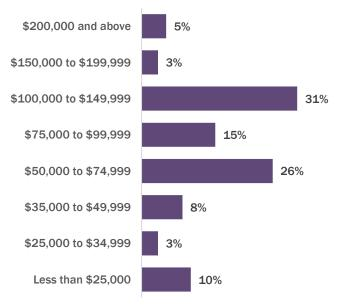


(n = 74)

21% of participants had an annual household income of less than \$50,000.

(n = 62)



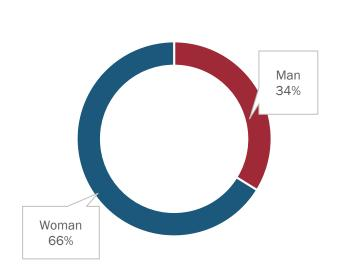


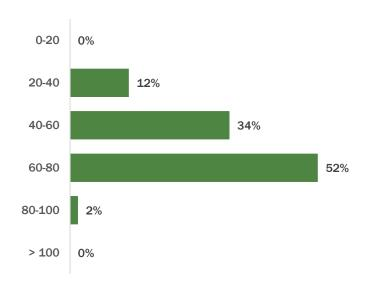
66% of survey respondents identified as female.

(n = 71)

86% of participants were between the ages of 40 - 80 years old.

(n = 70)





ABOUT THIS REPORT

Arizona Cooperative Extension is the outreach arm of the University of Arizona and the Division of Agriculture, Life and Veterinarian Sciences, and Cooperative Extension (ALVSCE) with the mission of engaging with people through applied research and education to improve lives, families, communities, the environment and economies in Arizona and beyond. Arizona Cooperative Extension has offices in every county and five tribal reservations. It is part of a nationwide network of scientists and educators who work with communities to solve problems using scientific and local knowledge.

To better understand community needs and priorities, Arizona Cooperative Extension partnered with the Community Research, Evaluation, and Development (CRED) team within the Norton School of Human Ecology to lead a statewide needs assessment survey effort in 2022. The results summarized in this report can be used to inform strategic planning efforts and to facilitate dialogue about how best to meet community needs.

The needs assessment survey, available in English and Spanish, included 99 items across the following topics:

- Health and community well-being (26 items)
- Education and youth development (14 items)
- Community and economic development (16 items)
- Agriculture (22 items)
- Natural resources and the environment (21 items)

Participants were asked to rank how important it is to prioritize each item in their community using the following scale: (5) extremely important, (4) very important, (3) somewhat important, (2) a little important, (1) not at all important, or I don't know (not included in analysis).

Both a web-based version and a paper and pencil version were available in English and Spanish. More details about the survey development and methods can be found in the statewide report.

Graham County had 93 total survey respondents. Counties used various methods to distribute the survey including tabling at community events, posting to social media and listservs, and initiating snowball sampling by asking friends, family, and community partners to distribute the survey via their own social media, listservs, and personal contacts.